


# AM4096Q angular magnetic encoder IC



The AM4096Q is a rotary magnetic encoder IC which uses Hall sensor technology for sensing the magnetic field. It offers the same functionality as the AM4096 but comes in a small and compact QFN32 package (6 × 6 mm).

A circular array of sensors detects the perpendicular component of the magnetic field. The signals are summed then amplified. Sine and cosine signals are generated when the magnet rotates. The sine and cosine signals are factory calibrated for optimum performance.

From the sine and cosine values the angular position is calculated with a fast 12 bit interpolator. The calculated position is then output in various digital and analogue formats.

An inbuilt voltage regulator ensures stable conditions for the core of the chip and a more flexible power supply voltage. All inputs and outputs are related to the external supply voltage.

The AM4096Q has many different setting options which are defined by the contents of internal registers. The zero position can be also set with an external pin. The settings of the chip are stored in an integrated EEPROM.

The registers and the EEPROM can be accessed through a serial two wire interface TWI.

With its compact size the AM4096Q is especially suitable for non-contact position or velocity measurements in motor motion control and commutation, robotics, camera positioning, various encoder applications, battery powered devices and other demanding high resolution applications.

For detailed sensor information, please refer to the AM4096 datasheet that can be found on www.rls.si. It has the same features, specifications and performance as AM4096.

### Output options:

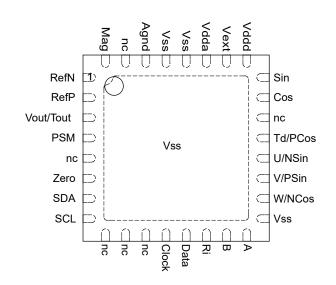
- Incremental
- Serial SSI
- Serial two wire interface (TWI)
- UVW commutation output
- Linear voltage
- Tacho
- Analogue sinusoidal

- Compact size: 6 × 6 mm
- Contactless angular position encoding ovexr 360°
- 12 bit absolute encoder
- Presetable zero position
- High speed operation to 60,000 rpm
- Power save mode for low current consumption
- 5 V or 3 V power supply
- Integrated EEPROM
- SMD package QFN32
- Moisture sensitivity level 3
- RoHS compliant (lead free)

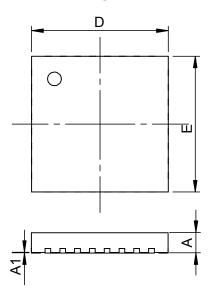
## Data sheet AM4096QD01\_04

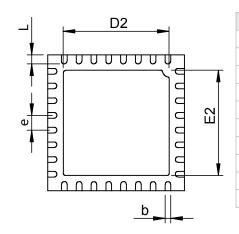
# Pin description

Pin nr.	Name	Pin description
1	RefN	Lower reference input for voltage output
2	RefP	Upper reference input for voltage output
3	Vout/Tout	Linear voltage output/Tacho output
4	PSM	Power save mode input
5	nc	Factory test
6	Zero	Zeroing input
7	SDA	TWI serial interface data line
8	SCL	TWI serial interface clock line
9	nc	Factory test
10	nc	Factory test
11	nc	Factory test
12	Clock	SSI clock input
13	Data	SSI data output
14	Ri	Incremental output Ri
15	В	Incremental output B
16	Α	Incremental output A
17	Vss	Power supply 0 V
18	W/NCos	Commutation output W/Cosine negative output
19	V/PSin	Commutation output V/Sine positive output
20	U/NSin	Commutation output U/Sine negative output
21	Td/PCos	Tacho direction output/Cosine positive output
22	nc	Factory test
23	Cos	Cosine analogue output for filtering
24	Sin	Sine analogue output for filtering
25	Vddd	Digital power supply 3.0/3.3 V
26	Vext	Power supply input 5 V
27	Vdda	Analogue power supply 3.0/3.3 V
28	Vss	Power supply 0 V
29	Vss	Power supply 0 V
30	Agnd	Analogue reference voltage
31	nc	Factory test
32	Mag	Output, that indicates magnet presence



# QFN32 package dimensions

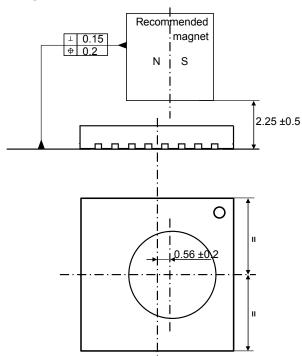




	Dimensions (mm)		
	Min	Тур.	Max
Α	0.8	0.9	1.0
D		6.0	
E		6.0	
е		0.65	
b	0.18	0.25	0.30
L	0.3	0.4	0.5
A1	0.0	0.02	0.05
D2	4.5	4.65	4.8
E2	4.5	4.65	4.8



# **Mounting instructions**



#### **Magnet position**

Magnet must be positioned above the AM4096Q in the centre of the hall sensor array. The centre of the sensor array is not in the centre of the AM4096Q package.

# **Ordering information**

## 1. Angular Magnetic Encoder IC

Part Number	Description
AM4096Q	AM4096Q Angular Magnetic Encoder IC with default functionality Output options: - SSI - Incremental
M40960 R5682 R5682	- Incernal - Linear voltage - UVW - TWI
	Programmable: - Differential buffered Sine/Cosine - Tacho
	QFN32 plastic package Delivered in tubes (61 units per tube)

Part Number	Description
RMM44A3C00	Diametrically polarized magnet Dimensions: Ø 4 mm x 4 mm



#### **Head office**

RLS merilna tehnika d.o.o.

Poslovna cona Žeje pri Komendi Pod vrbami 2 SI-1218 Komenda Slovenia

T +386 1 5272100 F +386 1 5272129 E mail@rls.si www.rls.si

#### **Document issues**

Issue	Date	Page	Corrections made
2	4. 1. 2016	1	Moisture sensitivity level added
		3	Magnet position note added
3	27. 6. 2016	1	Compact size amended
4	18.10.2018	1	Reference information added
		2	Pin description 22 amended

This product is not designed or intended for use outside the environmental limitations and operating parameters expressly stated on the product's datasheet. Products are not designed or intended for use in medical, military, aerospace, automotive or oil & gas applications or any safety-critical applications where a failure of the product could cause severe environmental or property damage, personal injury or death. Any use in such applications must be specifically agreed to by seller in writing, and is subject to such additional terms as the seller may impose in its sole discretion. Use of products in such applications is at buyer's own risk, and buyer will indemnify and hold harmless seller and its affiliates against any liability, loss, damage or expense arising from such use. Information contained in this datasheet was derived from product testing under controlled laboratory conditions and data reported thereon is subject to the stated tolerances and variations, or if none are stated, then to tolerances and variations consistent with usual trade practices and testing methods. The product's performance outside of laboratory conditions, including when one or more operating parameters is at its maximum range, may not conform to the product's datasheet. Further, information in the product's datasheet does not reflect the performance of the product in any application, end-use or operating environment buyer or its customer may put the product to. Seller and its affiliates make no recommendation, warranty or representation as to the suitability of the product for buyer's application, use, end-product, process or combination with any other product or as to any results buyer or its customer might obtain in their use of the product. Buyer should use its own knowledge, judgment, expertise and testing in selecting the product for buyer's application, end-use and/or operating environment, and should not rely on any oral or written statement, representation, or samples made by seller or its affiliates for any purpose. EXC

RLS merilna tehnika d.o.o. has made considerable effort to ensure the content of this document is correct at the date of publication but makes no warranties or representations regarding the content. RLS merilna tehnika d.o.o. excludes liability, howsoever arising, for any inaccuracies in this document.